Quick Start ProCall 6 Enterprise Client für MacOS

Set as default line Your extension under control **Line Status** You can define your extension as your Default Line with simply Switch on call protection Line one click. Call forwarding Call Forwarding Call Protection **Manage your Lines** • Define Default Line · Call Forwarding on/off ProCall Call Protection on/off ProCall Remote Office on/off Lena Frisch **107** 💪 108 👑 Manage your Calls Q Enter call number or search Use the tab "Calls" to see the complete journal of your calls Chats Missed/unanswered Calls Favourites Search · Phone Calls Unedited 242 Q Filter · Date and Time Contact Number **▼** Today Inbound **6** 815136856 815136856 Answered external call **6** 815136856 815136856 Answered internal call ▼30. Nov Missed external call 💪 Dirk Bohm **Call 101** Missed internal call **Outbound** Make a Call External call • Enter the phone number in "Search" 🔼 Internal call • Right-click on an entry in "Calls" • Right-click on a contact in "Favourites" "Calls" - Your Journal **Easy dialing with Shortcuts / Use Commands** Right-click on an entry: Mark the phone number in an **active application**: Start a call Keyboard Shortcut # D Mark as Edited/Unedited • Open contact details • Right-click - Services - Dial with ProCall TextChat **Change Commands/Shortcuts for Dialling**

Search contacts or enter a phone number

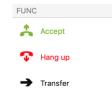
The connected data sources are browsed via the search input line. Q john

You can also type in a phone number here and start dialing with Enter. Q 08151 36

During a Phone Call

Duration of a call

While making a call, you can see the duration.



Time

11:06

11:01

16:35

• System Preferences/Services/Shortcuts/Keyboard/Text:

Dial with ProCall

Double-click on # D

An active phone calls offers you:

- Hold
- Consultation Call
- Forward Call
- Alternate
- Conference
- Use DTMF signals

"Hangup" terminates the call. You can see this phone call now in your "Calls" Journal.

Filter/Search Calls

- By Number
- By Name
- All/Unedited calls

Q dir

Q 106

Unedited

 \otimes

Internal Calls only



Delete

Mark all entries as edited



Quick Start ProCall 6 Enterprise Client für MacOS

Presence Management


Set and recognize presence status

Presence Information is set following defined rules e.g. by phone services. Or you can set it manually to comment your presence status.



Absentee note:

Your contacts can see your presence status and your absentee note (depending on defined authorization).



Further info about contacts

☐ Signed in using ProCall Mobile

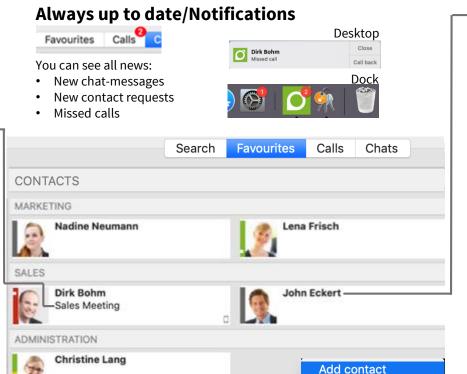
Federation Contact

Favourites

- Add contact
- Create a new group, e.g. Marketing, Sales, Administration
- Rename group
- Delete group
- Move group
- Move a contact to a different group simply by clicking on it

Authorization levels

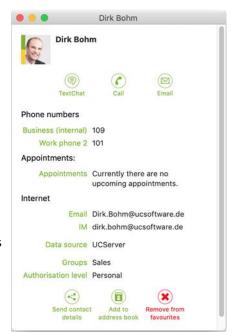
- Blocked The authorization level defines the level for sharing information
 Public like private numbers, upcoming appointments or presence status.
 Business Some authorization levels may already be administratively pre-set
 Team and can not be changed.
- Personal You can also pick up calls from contacts you are authorized to.

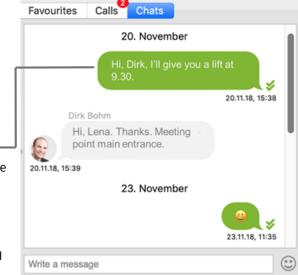


Contact Details:

Right-click on a contact/favourite or search result helps you with some more information about the contact e.g.

- Phone numbers
- Upcoming appointments (depending on configuration)
- Email Address
- IM Address
- Data source
- Groups
- Authorization level
- Available contact opportunities (TextChat, Call, Email)
- Send contact details, Add to address book, Remove from favourites





TextChat

You can send and receive instant messages (Chats). You can initiate a Chat via *Contact details*, Right-click in *Calls* or in the window *Chats*

Create a new group

Rename group

Delete group

Move group

You can add emoticons to your text messages.

A symbol shows the status of your sent message:

✓ Sent

The Chat Journal shows your recent chats.

Availability of functions depends amongst others on the concerning system environment. https://www.estos.com/products/procall/system-requirements © estos GmbH. All rights reserved. Changes, errors or misprints reserved. As of March 2019